

your comfort. our world.

Commercial Multi System For shops, restaurants and small offices





M



Commercial Multi System

Ideal solution for light commercial spaces



The CMSQ inverter controlled heat pump system is especially designed for light commercial applications with multiple areas requiring great flexibility and control. The CMSQ is ideal for shops, restaurants, small offices and even 2-storey areas.


This R-410A system is available in 8 and 10HP, three phase versions and reaches a COP as high as 4.1. Inverter control ensures constant room temperatures and maximum efficiency, especially in partial load situations.

CMSQ is ideal for applications which require flexible control, but do not have a need for simultaneous heating and cooling. The outdoor units are very flexible in installation thanks to the increased piping length of 165m and the possibility to install the unit on the roof, placed against an outside wall or even indoors. The CMSQ outdoor units are supported by Daikin's Roundflow cassette (FMCQ) and the inverter fan concealed ceiling unit (FMDQ). Up to four indoor units can be installed in any combination of capacity and type, with each unit individually controllable via its own infrared or hard-wired remote control. CMSQ also optionally supports Daikin's Intelligent Touch Controller and Intelligent Manager control systems.

When combined with a Roundflow cassette, the new self-cleaning option can be chosen for total comfort and energy savings of up to 30%.



OUTDOOR UNIT: Can be mounted easily on a roof, placed against an outside wall or even located indoors



REFNET: Designed for simple installation



PIPING LENGTH INDOOR – OUTDOOR: Maximum piping length outdoor-all indoors: up to 165m Maximum installation height difference outdoor-indoor: up to 30m





ASYMMETRIC COMBINATION: Different size and types of indoor units are possible





SELF-CLEANING OPTION: Maintenance time & costs reduction and energy savings up to 30%



REMOTE CONTROLLERS: All indoor units can be controlled individually via wired or infrared remote control

CMSQ



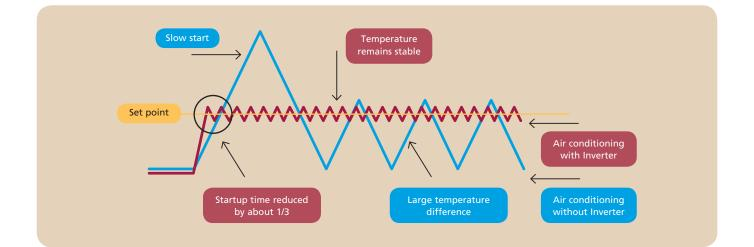
Creating the highest comfort levels

Inverter technology used in the Commercial Multi System (CMSQ) ensures the highest comfort levels. The automatic control of room temperature means that the actual sensed temperature in the room is at the pre set level, ensuring it is never too cool or too hot.

This is a major improvement over standard fixed speed models, which utilise continuous on/off switching of the compressor, creating greater fluctuations in room temperatures.

Inverter technology offers improved levels of comfort:

- Less frequent start/stop cycles
- Capacity is automatically throttled back when set point is approached
- Start-up time is reduced by 1/3.




Saving energy

Based around Daikin's well proven reluctance DC compressor motor technology, the CMSQ units deliver high energy efficiency particularly in the mid to low settings, minimising annual electricity consumption and overall running costs. The system also offers improved COP up to 4.10.

The application of inverter control saves energy for two basic reasons:

- It enables compressor speed to vary according to the cooling/ heating load and therefore consumes only the power necessary to match that load
- In partial load conditions energy efficiency is higher.





Energy saving technology

Reluctance DC compressor

CMSQ outdoor units are equipped with a scroll compressor. The motor in the compressor is transferred from the low pressure side to the high pressure side. In this way superheat can be better controlled, resulting in better performance.

The scroll compressor is driven by the newly developed motor enabling better performance, higher energy efficiency resulting in high energy cost savings:

• Using 4 neodymium magnets. These magnets are more powerful than the widely used ferrite types.



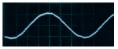
Sine Wave DC inverter

Generates smooth inverter waveforms to increase efficiency.



Rectangular wave

Sine wave PWM*



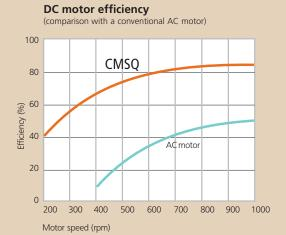
*Pulse Width Modulation

Fan motor

The DC fan motor offers substantial improvements in operating efficiency compared to conventional AC motors, especially during low speed operation. Whole energy efficiency levels have been significantly improved.

DC fan motor structure





Individual control

The CMSQ is ideal for applications which require flexible control, but without the need for simultaneous heating and cooling.

Up to 4 indoor units can be controlled individually in order to provide an even higher comfort level for your customers. In this way all different areas in shop (storage room and shop floor), restaurants (bar, kitchen or dining area) and offices (meeting room or desks) can be set at a different temperature.



Wired remote control (BRC1D52 and BRC1E51A)

- Real time clock: indicates real time and day
- Limit operation (min/max): room temperature is controlled within adjustable upper and lower limits. Limit operation can be activated manually or by schedule timer
- Schedule timer: Provides a 7-day schedule timer, enabling daily or weekly programming. Up to 5 actions per day possible
- Home leave (frost protection): during absence, the indoor temperature can be maintained at a certain level. This function can also switch the unit ON or OFF
- Different levels of disabled buttons can be selected as follows:

Level 1: all buttons are accessible

Level 2: all buttons are disabled except for: ON/OFF, set temperature up/down, fan speed, cooling/heating mode, enable/ disable schedule timer, air flow direction adjustment button

Level 3: all buttons are disabled except for: ON/OFF, set temperature up/down, fan speed.

In addition, the new BRC1E51A brings:

- New aesthetic design
- Easy navigation through a menu list with minimal number of buttons
- Personalised full dot liquid crystal display
- New temperature sensor position for accurate in room temperature measurement
- More useful information on the display (e.g. installer contact info model name of the unit in case of malfunction instead of code –...)
- Built-in backup power when a power failure occurs, all settings remain stored up to 48 hours
- Backlight display.

Infrared remote control

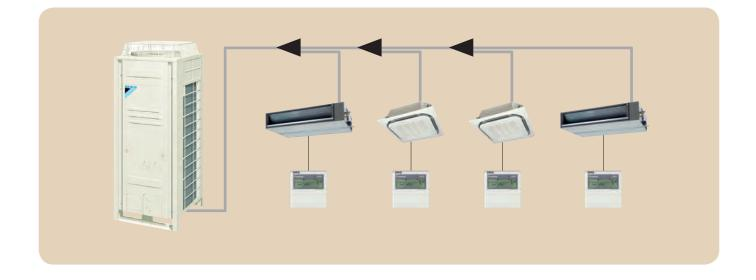
ON/OFF

- Timer mode start/stop
- Timer mode on/off
- Programme time
- Temperature setting
- Air flow direction
- Operating mode
- Fan speed control
- Filter sign reset

• Inspection / test indication.

INDOOR UNITS	INFRARED REMOTE CONTROL
FMCQ-A	BRC7F532F
FMDQ-A	BRC4C64





Other control possibilities





Connectable to provide:

- Individual control: set point, start/stop, fan speed
- Schedule control
- Flexible grouping in zones
- Yearly schedule
- Fire emergency stop control
- Interlocking control
- Automatic cooling/heating changeover
- Heating optimization
- Temperature limit
- Password security: 3 levels (general, administration and service)
- Quick selection and full control
- Simple navigation
- Easy installation and labour saving
- Compact design: limited installation space
- Overall energy saving



Intelligent Manager

Connectable to provide:

- Individual control: set point, start/stop, fan speed
- Group control
- Schedule control
- Fire emergency stop control
- Interlocking control
- Set point limitation
- Automatic cooling/heating changeover
- Power failure/release control
- Temperature limit (automatic start)
- Timer extension
- Easy installation and labour saving
- Compact design: limited installation space
- Overall energy saving


Flexible installation and maintenance

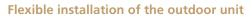
Extended piping length

CMSQ units offer an extended piping length of 165m (190m equivalent) with a total system piping length (from the outdoor unit to all indoor units) of 200m.

This makes installation more flexible for any required layout. Level difference between outdoor and indoor is up to 30m.

Between the indoor units the difference in height can be up to 4m, this means 2-storey applications are possible.





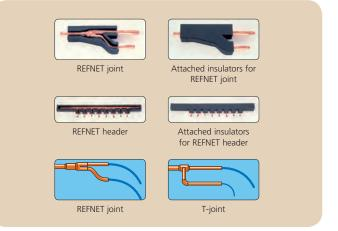
The CMSQ units are flexible in installation. With the extended piping length the outdoor unit can be installed where it suits you. These outdoor units can be mounted easily on a roof, placed against an outside wall or even located indoors.

Anti corrosion treatment

Special anti corrosion treatment of the heat exchanger provides 5 to 6 times more resistance against acid rain and salt corrosion. The provision of rust proof steel sheet on the underside of the unit gives additional protection providing the quality standard adapted by Daikin.

Improvement in corrosion resistance

	CORROSION RESISTANCE RATING					
	NON-TREATED ANTI-O					
SALT CORROSION	1	5 to 6				
ACID RAIN	1	5 to 6				



Unified REFNET piping

The unified Daikin REFNET piping system is especially designed for simple installation.


The use of REFNET piping in combination with electronic expansion valves, results in a dramatic reduction in imbalance in refrigerant flowing between indoor units, despite the small diameter of the piping.

REFNET joints and headers (both accessories) can cut down on installation work and increase system reliability.

Compared to regular T-joints, where refrigerant distribution is far from optimal, the Daikin REFNET joints have specifically been designed to optimise refrigerant flow.



Low noise level



Daikin outdoor units

The sound pressure levels for CMSQ outdoor units are as low as 57 dB(A).

Daikin indoor units

Roundflow Cassette FMCQ goes down to 28 dBA, whereas ducted FMDQ goes down to 30 dBA.

DB(A)	PERCEIVED LOUDNESS	SOUND
0	THRESHOLD OF HEARING	-
20	EXTREMELY SOFT	RUSTLING LEAVES
28	FMC	Q-A
30	FMD	Q-A
40	VERY SOFT	QUIET ROOM
40 60	VERY SOFT MODERATELY LOUD	QUIET ROOM
60	MODERATELY LOUD	NORMAL CONVERSATION

Night quiet function

During the night the sound level of the outdoor unit can be reduced for a certain period: starting time and ending time can be input.

2 modes^{*1} with low sound level at night:

• Mode 1 Automatic mode

Set on the outdoor PCB. Time of maximum temperature is memorised. The low operating mode will become active 8 hours^{*2} after the peak temperature in the daytime and operation will return to normal after 10 hours^{*3}.

Mode 2 Customized mode

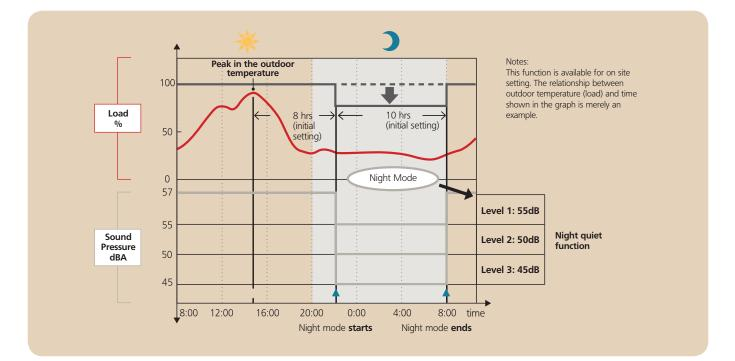
Starting and ending times can be input. (External control adapter for outdoor unit, DTA104A61 or DTA104A62 and a separately ordered timer are necessary.)

Notes:

*1. Determine which mode to select depending on the climatic characteristics of each country.

*2. Initial setting. Can be selected from 6, 8 and 10 hours.

*3. Initial setting. Can be selected from 8, 9 and 10 hours.











The CMSQ outdoor units can be connected to following indoor units:

- FMCQ-A8, Roundflow cassette
- FMDQ-B, Concealed ceiling unit with DC Inverter driven fan

Asymmetric combination of all indoor units can be connected to the outdoor unit.

The indoor units may be of different types (e.g. combination of Round flow cassette and concealed ceiling unit) and even in different capacities (e.g. 71 and 125 class). All indoor units can be installed in the same room or in different rooms and are always **controlled individually** from their own wired or infrared remote control, providing your customers a higher comfort level.

OUTDOOR TYPE	NUMBER OF CONNECTABLE INDOORS	INDOOR TYPE	CAPACITY INDEX 1	CAPACITY INDEX 2	CAPACITY INDEX 3	CAPACITY INDEX 4	TOTAL CAPACITY INDEX	REFNET
			50	50			100	KHRQ22M20TA
			50	60			110	KHRQ22M20TA
			50	71			121	KHRQ22M20TA
			50	100			150	KHRQ22M20TA
			50	125			175	KHRQ22M20TA
			60	60			120	KHRQ22M20TA
CMSQ200A	2	FMCQ/FMDQ	60	71			131	KHRQ22M20TA
			60	100			160	KHRQ22M20TA
			60	125			185	KHRQ22M20TA
			71	71			142	KHRQ22M20TA
			71	100			171	KHRQ22M20TA
			71	125			196	KHRQ22M20TA
			100	100			200	KHRQ22M20TA
			50	50	50		150	2 x KHRQ22M20TA
			50	50	60		160	2 x KHRQ22M20TA
			50	50	71		171	2 x KHRQ22M20TA
			50	50	100		200	2 x KHRQ22M20TA
CMSQ200A	3	FMCQ/FMDQ	50	60	60		170	2 x KHRQ22M20TA
			50	60	71		181	2 x KHRQ22M20TA
			50	71	71		192	2 x KHRQ22M20TA
			60	60	60		180	2 x KHRQ22M20TA
			60	60	71		191	2 x KHRQ22M20TA
CMSQ200A	4	FMCQ/FMDQ	50	50	50	50	200	3 x KHRQ22M20TA



OUTDOOR TYPE	NUMBER OF CONNECTABLE INDOORS	INDOOR TYPE	CAPACITY INDEX 1	CAPACITY INDEX 2	CAPACITY INDEX 3	CAPACITY INDEX 4	TOTAL CAPACITY INDEX	REFNET
			50	100			150	KHRQ22M29T9
			50	125			175	KHRQ22M29T9
	2		60	71			131	KHRQ22M29T9
			60	100			160	KHRQ22M29T9
			60	125			185	KHRQ22M29T9
CMSQ250A		FMCQ/FMDQ	71	71			142	KHRQ22M29T9
			71	100			171	KHRQ22M29T9
			71	125			196	KHRQ22M29T9
			100	100			200	KHRQ22M29T9
			100	125			225	KHRQ22M29T9
			125	125			250	KHRQ22M29T9
			50	50	50		150	KHRQ22M29T9 + KHRQ22M20TA
			50	50	60		160	KHRQ22M29T9 + KHRQ22M20TA
			50	50	71		171	KHRQ22M29T9 + KHRQ22M20TA
			50	50	100		200	KHRQ22M29T9 + KHRQ22M20TA
			50	50	125		225	KHRQ22M29T9 + KHRQ22M20TA
		3 FMCQ/FMDQ	50	60	60		170	KHRQ22M29T9 + KHRQ22M20TA
			50	60	71		181	KHRQ22M29T9 + KHRQ22M20TA
			50	60	100		210	KHRQ22M29T9 + KHRQ22M20TA
			50	60	125		235	KHRQ22M29T9 + KHRQ22M20TA
CMSQ250A	3		50	71	71		192	KHRQ22M29T9 + KHRQ22M20TA
			50	71	100		221	KHRQ22M29T9 + KHRQ22M20TA
			50	71	125		246	KHRQ22M29T9 + KHRQ22M20TA
			60	60	60		180	KHRQ22M29T9 + KHRQ22M20TA
			60	60	71		191	KHRQ22M29T9 + KHRQ22M20TA
			60	60	100		220	KHRQ22M29T9 + KHRQ22M20TA
			60	60	125		245	KHRQ22M29T9 + KHRQ22M20TA
			71	71	71		213	KHRQ22M29T9 + KHRQ22M20TA
			71	71	100		242	KHRQ22M29T9 + KHRQ22M20TA
			50	50	50	50	200	KHRQ22M29T9 + 2 x KHRQ22M20TA
			50	50	50	60	210	KHRQ22M29T9 + 2 x KHRQ22M20TA
			50	50	50	71	221	KHRQ22M29T9 + 2 x KHRQ22M20TA
			50	50	50	100	250	KHRQ22M29T9 + 2 x KHRQ22M20TA (1) 2 x KHRQ22M29T9 + KHRQ22M20TA (2)
CMSQ250A	4	FMCQ/FMDQ	50	50	60	60	220	KHRQ22M29T9 + 2 x KHRQ22M20TA
-			50	50	60	71	231	KHRQ22M29T9 + 2 x KHRQ22M20TA
			50	60	60	60	230	KHRQ22M29T9 + 2 x KHRQ22M20TA
			50	60	60	71	241	KHRQ22M29T9 + 2 x KHRQ22M20TA
			60	60	60	60	240	KHRQ22M29T9 + 2 x KHRQ22M20TA
			60	60	60	71	251	KHRQ22M29T9 + 2 x KHRQ22M20TA

Notes: (1) when indoor 100 is the first - (2) when indoor 50 is the first

Remark: in case 2 different Refnets are being used, KHRQ22M29T9 needs to be installed first in line



CMSQ-A Outdoor Unit

Especially developed for light commercial multi applications such as shops, restaurants and small offices. Ideal for two-storey applications.



Outdoor unit

- Two classes available: 20kW and 25kW
- Energy efficient: EER up to 3.71 and COP up to 4.1
- Two types of connectable indoor units: unique Roundflow cassette (FMCQ) and concealed ceiling unit (FMDQ), both in a range of capacities from 5.0 to 12.5 kW
- Individual control: up to 4 indoors can be connected and controlled individually
- Asymmetric combination: different capacities between indoor units is allowed
- Quiet in operation: sound levels as low as 57 dBA (normal operation) and 45 dBA (night mode).

- Flexible solution:
 - Can be mounted on a roof, placed against an outside wall, or installed indoors
 - Total system piping length of 200m
 - Level difference between outdoor and indoor unit up to 30m
 - Height difference between the indoor units up to 4m (two-storey shop application possible)
 - REFNET piping system for optimum refrigerant flow
 - Connectable to the Intelligent Touch Controller and Intelligent Manager control systems

HEAT PUM	Р			CMSQ-A			
Outdoor Unit				CMSQ200A7W1B	CMSQ250A7W1B		
Nominal capacity		cooling	kW	20.0	25.0		
		heating	kW	22.4	28.0		
Nominal input		cooling	kW	6.60	6.74		
		heating	kW	5.80	6.83		
EER				3.03	3.71		
COP				3.86	4.10		
Power supply			PHVHz	3N~, 40	DV, 50Hz		
Dimensions		HxWxD	mm	1,680x635x765	1,680x930x765		
Weight			kg	159	187		
Colour				Daikin	White		
External static pressure			Pa	78 Pa in high static pressure			
Sound pressure level		cooling	dB(A)	57	59		
Sound pressure, night quiet	mode (level 1-2-3)	cooling	dB(A)	55-5	D-45		
Sound power level (nom)		cooling	dB(A)	78	81		
Compressor			type	Hermitically sealed	scroll compressor		
Refrigerant type				R-4	10A		
Refrigerant charge			kg	6.2	7.7		
Refrigerant oil				Synthetic	(ether) oil		
Refrigerant oil charged volu	me		1	1.7	2.1		
Total system piping length (outdoor to all indoor units)		m	20	0		
Maximum piping length (our			m	16	5		
Maximum installation heigh	t difference (outdoor-indoor ur	nits)	m	3	0		
Maximum interunit level diff	ference (indoor-indoor)		m	4	ļ		
Maximum connectable indoor units		4					
Piping connections liquid (O.D.)		mm	9.5	52			
		gas (O.D.)	mm	15.9	19.1		
Operation range	cooling	from ~ to	°CDB	- 5.0 -	- 43.0		
	heating	from ~ to	°CWB	- 20.0	~ 15.0		

OPTIONAL ACCESSORIES						
Name of Option	CMSQ200A7W1B	CMSQ250A7W1B				
REFNET header	KHRQ2	KHRQ22M29H				
	KHRQ2	KHRQ22M20T				
REFNET joint	-	KHRQ22M29T9				
Central drain pan kit	KWC26B160	KWC26B280				



FMCQ-A8 Roundflow Cassette



White with white louvres

Self-cleaning cassette

- The thin body of the unit is the solution for customers requiring a compact unit for use with false ceilings: the required installation height is only 214mm for class 50-60 (294mm for Self-cleaning cassette)
 Modern style decoration panel, in 2 different variations:
- Standard available in full white or in white with grey louvres
 - Self-cleaning available in white with grey louvres. This innovative technology ensures maintenance time and costs are reduced and energy savings up to 30%. The panel is equipped with a special rounded filter, which automatically cleans itself once a day. The dust coming from this filter is stored in the indoor unit and can be removed with a normal vacuum cleaner once or twice a year depending on the application
- Wired remote controller: provides a 7-day schedule timer, enabling the user to program the air conditioning daily or weekly, with up to 5 different actions per day possible (BRC1D52 standard / BRC1E51A optional)

- BRC1E51A New optional wired controller: allows easy navigation through menu items, via a personalised display and minimal number of buttons
- Horizontal air discharge: ensures draught free operation and prevents ceiling soiling
- Air flow flexibility: a wide selection of 23 different airflow patterns enables unit installation in corners or small rooms. Air discharge from the corners avoids dead zones that may be subject to temperature differences
- Fresh air intake: up to 20%
- Air purification filter: removes airborne dust particles to ensure a steady supply of clean air
- Quiet operation: down to 29 dBA sound pressure level
- Fan speed: 2 fan speeds can be selected
- Standard high-lift drain pump kit (850mm): increases reliability of the drain system

						FMCQ-A8			
Indoor Unit			FMCQ50A8	FMCQ60A8	FMCQ71A8	FMCQ100A8	FMCQ125A8		
Nominal capacity	cooling		kW	5.0	6.0	7.1	10.0	12.5	
	heating		kW	5.6	6.7	8.0	11.2	14.0	
Dimensions (HxWxD)	unit		mm	204x84	40x840	246x8	40x840	288x840x840	
Weight	unit		kg	2	1	2	4	26	
Casing						Galvanised steel plate			
Air flow rate (H/L)	cooling		m³/min	15.5/10.0	16.5/11.0	23.5/14.5	26.5/17.0	33.0/20.0	
	heating		m³/min	15.0/9.5	17.5/12.0	23.5/14.5	28.0/17.5	33.0/20.0	
Sound pressure level (H/L)	cooling	cooling		33/28	34/29	38/32	41/33	44/34	
	heating		dB(A)	33/28	36/30	38/32	42/34	44/34	
Sound power level	cooling		dB(A)	51	52	55	58	61	
Power supply			PHVHz	1~,220-240/220,50/60					
Refrigerant type				R-410A					
Piping connections	liquid (O.D.)		mm	6.35	9.52				
	gas (O.D.)		mm	12.7	15.9				
	drain		mm		VP25 (O.D. 32, I.D. 25)				
Infrared remote control				BRC7F532F					
Wired remote control				BRC1D52 (standard) / BRC1E51A (optional)					
Decoration panel		Option 1 – Standard Round	lfow Cassette		BYCQ140CW1 / W	hite (RAL9010) with grey lo	uvres / 50x950x950		
(model / colour / dimensions	s (HxWxD) (mm))	Option 2 – Standard Round	lfow Cassette	BYCQ140CW1W / White with white louvres (RAL 9010) / 50x950x950					
		Option 3 – Self-cleaning Ro	undflow Cassette	BYCQ140CG / White (RAL9010) with grey louvres / 130x950x950					
Decoration panel weight		All options	kg			11.5			

OPTIONS								
		FMCQ50A8	FMCQ60A8	FMCQ71A8	FMCQ100A8	FMCQ125A8		
Decoration panel			BYCQ140CW1 / BYCQ140CW1W / BYCQ140CG					
Long life replacement filter	non woven type	KAFP551K160						
Fresh air intake kit (20% fresh air intake)	chamber type	KDDQ55C140						
Sealing member of air discharge outlet				KDBHQ55C140				



FMDQ-B Inverter Fan Ducted

The new ducted unit with DC inverter driven fan offers lower energy input and higher performance and comfort.



Concealed ceiling unit inverter fan

- Ideal for areas requiring maximum floor space for furniture, decorations and fittings. Only air suction and discharge grilles are visible
- DC inverter fans: large reduction in power consumption
- 3-step airflow control: Comfort improved
- External Static Pressure (ESP): up to 120Pa. Flexible ducts of varying lengths can be easily used. Possibility to change ESP through wired remote control allows optimisation of the supply air volume
- Automatic air flow adjustment: towards nominal air flow rate to ease installation
- Standard high-lift drain pump kit (625mm): increases reliability of the drain system
- Standard air filter: removes airborne dust particles to ensure a steady supply of clean air
- Low noise: down to 29 dBA sound pressure level
- Wired remote controller: provides a 7-day schedule timer, enabling the user to program the air conditioning daily or weekly, with up to 5 different actions per day possible (BRC1D52 standard / BRC1E51A optional)
- BRC1E51A New optional wired controller: allows easy navigation through menu items, via a personalised display and minimal number of buttons
- Fan speed: 3 fan speeds can be selected

					FMDQ-B			
Indoor Unit			FMDQ50B	FMDQ60B	FMDQ71B	FMDQ100B	FMDQ125B	
Nominal capacity	cooling	kW	5.0	6.0	7.1	10.0	12.5	
	heating	kW	5.6	6.7	8.0	11.2	14.0	
Dimensions (HxWxD)	unit	mm	300x700x700	300x1,	000x700	300x1,4	100x700	
Weight	unit	kg	26		35	4	6	
Casing				(Galvanised steel / non painte	ed		
Air flow rate (H/L)	cooling	m³/min	16/11	19.5/16	25/20	32/23	39/28	
	heating	m³/min	16/11	19.5/16	25/20	32/23	39/28	
ESP (H/M)	max	Pa	100)/30	100/40	120/40	120/50	
Sound pressure level (H/L)	cooling	dB(A)	37/29	37/30	38/32	38/32	40/33	
	heating	dB(A)	37/29	37/30	38/32	38/32	40/33	
Sound power level	cooling	dB(A)	63	59	63	61	66	
Refrigerant type			R-410A					
Piping connections	liquid (O.D.)	mm	6.4 9.5					
	gas (O.D.)	mm	12.7		15	5.9		
	drain	mm			VP25 (0.D.32/I.D25)			
Air filter			Resin net with mold resistance					
Drain-up height		mm	625					
Power supply		РнVHz	1~, 220-240/220, 50/60					
Infrared remote control			BRC4C65					
Wired remote control			BRC1D52 (standard) / BRC1E51A (optional)					
Decoration panel	model		BYBS45DJW1	BYBS	71DJW1	BYBS12	25DJW1	
	dimensions (HxWxD)	mm	55x800x500	55x1,1	100x500	55x1,5	00x500	
	weight	kg	3.5	4	1.5	6	.5	

OPTIONS							
	FMDQ50B	FMDQ60B	FMDQ71B	FMDQ100B	FMDQ125B		
Decoration panel	BYBS45D	BYBS71D		BYBS125D			
Air discharge adapter for round duct	KDAJ25K56A	KDAJ25K71A		KDAJ25K140A			
Simplified remote control			BRC2C51				
Remote control for hotel use			BRC 3A61				
Remote sensor			KRCS 01-1				
Central remote control		DCS302CA51					
Unified ON /OFF control		DCS301BA51					
Schedule timer			DST301BA51				

Power supply

V1 = 1~, 230V, 50Hz V3 = 1~, 230V, 50Hz VE = 1~, 220-240V, 50Hz/60Hz W1 = 3N~, 400V, 50Hz

The sound pressure level is measured via a microphone at a certain distance from the unit. It is a relative value, depending on the distance and acoustic environment (for measuring conditions: please refer to the technical databooks).

The sound power level is an absolute value indicating the 'power' which a sound source generates.

For more detailed information please consult our technical databooks.

Measuring conditions

Heating and cooling


1) Nominal cooling capacities are based on:

Indoor temperature Outdoor temperature Refrigerant piping length Level difference

2) Nominal heating capacities are based on:

Indoor temperature Outdoor temperature Refrigerant piping length Level difference 27°CDB/19°CWB 35°CDB 7.5m 0m

20°CDB 7°CDB/6°CWB 7.5m 0m





Head Office

Daikin Airconditioning UK Limited The Heights, Brooklands, Weybridge, Surrey KT13 0NY Tel 0845 6419000 Fax 0845 6419009

www.daikin.co.uk





Daikin UK is approved by LRQA for its Quality Management System in accordance with the ISO9001 standard. ISO9001 pertains to quality assurance regarding design, development, manufacturing as well as to services related to the product.



ssures an effective al management der to help an health and the from the potential



E

Daikin Europe N.V. participates in the Eurovent Certification Programme for Air Conditioners (AC), Liquid Chilling Packages (LCP) and Fan Coil Units (FC); the certified data of certified models are listed in the Eurovent Directory. Multi units are Eurovent certified for combinations up to 2 indoor units. VRV products, Rooftops, FWB-J and FWD-units are not within the scope of the

Eurovent Certification Programme.

Daikin units comply with the European

regulations that guarantee the safety of the product.

Daikin products are distributed by:



Visit **www.eca.gov.uk/etl** and type 'Daikin' in the quick search box for details of the latest ECA qualifying Daikin units

The present catalogue is drawn up by way of information only and does not constitute an offer binding upon Daikin UK. Daikin UK has compiled the content of this catalogue to the best of its knowledge. No express or implied warranty is given for the completeness, accuracy, reliability or fitness for particular purpose of its content and the products and services presented therein. Specifications are subject to change without prior notice. Daikin UK explicitly rejects any liability for any direct or indirect damage, in the broadest sense, arising from or related to the use and/or interpretation of this catalogue. All content is copyrighted by Daikin UK.